# ESSENCE LIVING

CONTEMPORARY HOME INCLUSIONS





# **ESSENCE** LIVING **BY INDIGO**

## THE VERY ESSENCE OF SIMPLICITY AND STYLE.

We know you'd love your new home to be functional, stylish, comfortable and affordable. Our Essence Living inclusions are all that and more. We're proud to present a selection of contemporary 'must have' features and fittings in our Essence Living inclusions.

The Essence Llving collection promises a timeless design and budget-friendly options for families without comprising on quality. It's all about making your home perfect for you, ensuring it's complete with the things that really matter. All you have to do is move in, relax and enjoy living in your brand new home.

## Included —— In your functional designer kitchen

#### BENCHTOP

Be inspired by a range of colours for your laminate square edge benchtop with optional shadowline at no extra charge.



Make a statement with easy to clean, contemporary ceramic tiles for your centrepiece kitchen.

## CABINETRY B

Create more stylish storage space with laminated cabinetry including overhead cupboards.

Includes four cutlery drawers with cutlery tray insert.

## TAPWARE

Base MK2 Chrome Mixer.



Base 1200mm 1 & 3/4 Bowl Stainless Steel Sink with Basket Wastes.

## DISHWASHER

Provision for dishwasher with powerpoint plus water connection.

## PANTRY

Store, stack and access your appliances and ingredients on 5 spacious melamine shelves in your pantry.



*Included* —— Stainless steel appliances



# TECHNIKA 600MM RECIRCULATING SLIDE-OUT RANGEHOOD

- 376m3/hr extraction capacity
- 3 speed settings
- Automatically activated push/pull controls



### TECHNIKA 600MM UNDERBENCH OVEN

- 83-litre capacity
- 8 cooking functions
- Black glass and stainless steel finish



### TECHNIKA 600MM CERAMIC COOKTOP

- 4 cooking zones
- Side knob controls
- Automatic safety switch off

## *Included* —— In your functional bathrooms

### BENCHTOP

Easy to clean and available in a range of contemporary colours, your bathroom benchtop is complete with 20mm of laminex.

## MIRROR

Enhance your sense of space and invite natural light with up to a 1200mm framed mirror.

## CABINETRY

A high-quality vanity floor unit with fully lined interior and laminated exterior provides plenty of storage space for your personal items.

Select from a range of designer handles to finish the look.

## SHOWER

Aluminium framed clear glaze shower screens for both style and practicality.

### **TOILET SUITE**

The Posh Dominique Toilet Suite offers a soft closing lid and chrome dual flush button finish.

## TILING

Add character to your Ensuite, Bathroom and Laundry with your choice of ceramic tiles from an extensive range of colours at Beaumont Tiles.



Included —







## TAPWARE

- A Base MK2 Basin Mixer
- **B** Posh Bristol Bath Outlet
- C Base MK2 Shower/Bath MixerD Posh Bristol Rail Shower



Base 540 drop in white china vanity basins including pop up waste






#### ACCESSORIES

- A Base 800mm Double Towel Rail
- **B** Base Hand Towel Ring
- C Base Toilet Roll Holder

BATH

- A Base 1650 White Bath
- **B** Posh Solus 1780mm Freestanding Bath (as per master plan)



## Included —— In your spacious living areas

## RESORT STYLE UNDERCOVER ALFRESCO

Make the most of the beautiful Queensland weather with seamless indoor-outdoor flow between your living and your generous alfresco area.

## **ENTERTAINERS DOOR**

Aluminium stacker sliding doors to alfresco add a luxury finish to your home and integrate the inside of your home to the resort style alfresco (as per master plan).

## INTERNAL DOORS

Turn something practical into something stylish with flush panel internal doors with painted readicoat finish.

## **DOOR FURNITURE**

Internal doors come standard with Whitco Bevel lever furniture.

## **STAIRS**

Make your stairs a showcase piece of your new home with closed housed cover grade treads and risers with painted timber posts (plan specific - based on double storey design).



## Included —— Polished finishes throughout

## CEILING HEIGHT

Each room of your home will feel open and inviting with 2400mm ceiling heights as standard throughout.

ARCHITRAVE & SKIRTING

Every home design consists of profiled 42mm architraves and 68mm skirtings with a polished paint finish throughout.


В



90mm Cove cornices exude elegance and quality craftsmanship in your new home.



A professional 3-Coat Ultra Premium Paint System to internal walls, ceiling and joinery shows attention to detail in your new home. Taubmans Endure Low Sheen to internal walls provides a sophisticated touch whilst protecting everyday surfaces from general wear-and-tear.









## Laundry

## SINK & TAPWARE

Washing will be made easy with your freestanding, 42litre stainless steel tub with sleek sink mixer and white powder coated cabinet.

## Linen

## STORAGE SPACE


Every Indigo Homes plan consists of linen storage that offers plenty of space to keep your linen tidy and easily accessible.

## Bedroom Robes

## VINYL SLIDING DOORS

Enjoy plenty of storage space in every bedroom with vinyl sliding doors housing a single white melamine shelf and white powder-coated full length hanging rail.

## *Included* —— Electrical items



## POWERPOINTS

Conveniently located double power points to all rooms and single power points to appliance positions.

All power points fitted with Clipsal 'C2000' classic plates.

#### LIGHTING

Light up each room of your beautiful new home with sustainable fluorescent lamps and classic opal sphere light fittings.

## **TV & PHONE**

Stream all your favourite fee-to-air shows with two digital TV points to your primary living areas.

One telephone point also included.

## **CEILING FANS**

1200mm 3-blade white ceiling fan/lights are included to all beds, living and family areas as standard with a 1200mm 3-blade stainless steel ceiling fan/light to the Alfresco area.

## Included —— Street appeal and outdoor living

## BRICK

Stand out from the street with a designer facade. Choose from an extensive range of brick colours at no extra charge.

## ROOFING

Choose from a range of Colorbond® steel roof and sarking colours. Colorbond fascia, gutter and painted round PVC downpipes also included.

## AUTOMATIC GARAGE DOOR

Convenient sectional overhead garage door comes with 2 handsets for easy access to your home. Choose from the entire range of Colorbond® colours to enhance your street appeal.

## FRONT DOOR

Create a grand entrance to welcome people to your new home with a painted Corinthian Panelcarve entry door.

## CLADDING

Vertically grooved Scyon<sup>™</sup> Axon<sup>™</sup> Cladding with paint finish adds loads of character into your facade.

#### WINDOWS & SCREENS

Architecturally styled aluminum powdercoated windows (with aluminum barrier screens upstairs where required) for a polished look and easy maintenance.



*Included* – Extra Items

# ENERGY EFFICIENCY

Enjoy piece of mind that your home is not only stylish but also energy conscious as per the Sustainable Housing Legislation.

## SMOKE DETECTORS

Safety always comes first with smoke detectors as per the master plan.

#### **EXHAUST FANS**

White Square Hellar exhaust fans throughout as per masterplan.

#### HOT WATER SYSTEM

A Rheem 26 litre/minute gas hot water system will make sure you always have hot water for showers, washing-up or soaking in the bath.

### INSULATION

Excellent quality insulation.

R2.5 Fibreglass Ceiling Batts to Living Areas and Alfresco.

R1.5 Wall Batts to External Lightweight Cladded Walls (Excluding External Walls with Brickwork Cladding.



#### Indigo Essence Inclusions

## Included –

Contract items

## **CONTRACT PREPARATION**

Engineers soil test Engineers slab design Contour survey Preliminary building plans HIA Plain Language Contact All standard Council Fees and Insurances included

## **PROTECTION & MAINTENANCE**

6.5-year structural guarantee 12 month maintenance period Engineered slab up to 'S' soil classification Engineered treated timber frame trusses 3 Coat Ultra Premium paint system Temiglass termite barrier Environmental Protection Control requirements

## **SUSTAINABILITY**

R2.5 Fibreglass Ceiling Batts to Living Areas and Alfresco

R1.5 Wall Batts to External Lightweight Cladded Walls (Excluding External Walls with Brickwork Cladding

Clipsal Airflow 1200mm 3-blade white ceiling fan/lights to Beds, Living and, Family


Clipsal Airflow 1200mm 3-blade stainless steel ceiling fan/light to the Alfresco

All designs achieve a 6-star energy efficiency rating. As per the Sustainable Housing Legislation, 80% of lighting will be fluorescent 1200mm 3-blade white ceiling fan/lights are included to all beds, living and family areas as standard with a 1200mm 3-blade stainless steel ceiling fan/light to the Alfresco area

## Included ——

Indigo's comprehensive guarantees and support





INDUSTRY EXPERIENCE





SUPPORT

QUALITY BUILD INSPECTIONS

DEDICATED EMERGENCY SUPPORT



Suppliers — Proudly supported by







Effective from 5 April 2018. Indigo Homes reserves the right to change, substitute the make, model and/or type of any product. Indigo Homes also reserves the right to change designs, plans, materials, suppliers, prices and other conditions without notice or obligation. Images and photographs are for illustrative purposes and to be used as a guide only and may not represent the home on display or standard specifications or inclusions. Images and photographs may show items not supplied by Indigo Homes such as furniture.. QBSA Licence Number 1034627



Relax with us

www.indigohomes.com.au