ENHANCE LIVING CONTEMPORARY HOME INCLUSIONS INDIGO HOMES



ENHANCE LIVING
BY INDIGO

ENHANCE YOUR HOME THE WAY YOU LIKE IT.

Affordable luxury meets modern design in the Enhance Living inclusions, which couples must-have inclusions with thoughtfully appointed fittings and fixtures.

Showcasing high-end finishes to every space, the Enhance Living Collection by Indigo features an extensive list of luxury inclusions designed to make your home that little bit more special.

Included ——

Enhance highlights



GRAND SPACES

Spaciousness exudes from every zone of the home with high 2590mm feature ceilings to the lower floor of double storeys.



QUALITY CAESARSTONE®

Across the kitchen, ensuite and bathroom you will enjoy the lasting quality and eye-catching beauty of Caesarstone®.



BATHROOM ELEGANCE

Get that hotel feeling everyday when you step into your feature filled ensuite and family bathroom. Enjoy a range of contemporary fittings from Reece Plumbing, frameless mirrors and wet area tiling from Beaumont Tiles.



TIMELESS BEKO APPLIANCES

As your hub for culinary creation, weekend entertaining and quality family time, your kitchen deserves the functionality and timeless design of stainless steel Beko appliances.



PREMIUM FIXTURES & FINISHES

The Enhance Living range includes contemporary door furniture, mirrored robes to bedrooms and a professional 3-Coat Ultra Premium Paint system.



STATEMENT ENTRY DOOR

Create a grand entrance to welcome people to your new home with a painted Corinthian Madison 2040mm high x 1020mm wide entry door.



GENEROUS LAUNDRY

Washing will be made easy with your 45 litre stainless steel drop-in tub with sleek sink mixer and laminate floor cupboard and benchtop.



FLOOR

Engineered 'M' class waffle pod concrete slab allowance on level site.

Included ——

In your functional designer kitchen

BENCHTOP A



Choose from a selection of Caesarstone® colours for your 20mm kitchen benchtop with optional shadowline at no extra charge.

SPLASHBACK B



Make a statement with easy to clean, contemporary ceramic tiles for your centrepiece kitchen.

CABINETRY C



Create more stylish storage space with laminated cabinetry including overhead cupboards.

Includes four cutlery drawers with cutlery tray

TAPWARE



Mizu Drift Chrome Gooseneck Mixer.

SINK

Base 1200mm Double Bowl Sink with Basket Waste.

DISHWASHER

Provision for dishwasher with powerpoint plus water connection.

WALK-IN PANTRY

Store, stack and access your appliances and ingredients on 5 spacious melamine shelves in your walk-in pantry (plan specific).





Included —— Kitchen appliances





BEKO 900MM FREESTANDING FAN FORCED OVEN WITH GAS COOKTOP

- 115-litre oven capacity
- 5 gas burners
- 7 cooking functions

BEKO 900MM RECIRCULATING CANOPY RANGEHOOD

- Push button control
- Halogen hob illumination lights
- 2 directional air uptake

OR

TECHNIKA 600MM UNDERBENCH OVEN

- 83-litre capacity
- 8 cooking functions
- Black glass and stainless steel finish

TECHNIKA 600MM CERAMIC COOKTOP

- 4 cooking zones
- Side knob controls
- Automatic safety switch off

TECHNIKA 600MM RECIRCULATING SLIDE-OUT RANGEHOOD

- 376m3/hr extraction capacity
- 3 speed settings
- Automatically activated push/pull controls



Included ——

In your grand ensuite

BENCHTOP A



Easy to clean and available in a range of contemporary colours, your bathroom benchtop is complete with 20mm of Caesarstone®.

MIRROR

Enhance your sense of space and invite natural light with a well-proporationed frameless vanity

DOUBLE VANITY B



A high-quality vanity floor unit with fully lined interior and laminated exterior provides plenty of storage space for your personal items. (Double vanity- plan specific).

Select from a range of designer handles to finish the look.

SHOWER


Aluminium framed clear glaze shower screens for both style and practicality.

TOILET SUITE

The Posh Dominique Toilet Suite offers a soft closing lid and chrome dual flush button


TILING

Add character to your Ensuite, Bathroom and Laundry with your choice of ceramic tiles from an extensive range of colours at Beaumont Tiles.



Included ——

In your family bathroom



BENCHTOP A



Easy to clean and available in a range of contemporary colours, your bathroom benchtop is complete with 20mm of Caesarstone®.

MIRROR

Enhance your sense of space and invite natural light with a well-proporationed frameless vanity mirror.

SHOWER

Aluminium framed clear glaze shower screens for both style and practicality.

CABINETRY B



A high-quality vanity floor unit with fully lined interior and laminated exterior provides plenty of storage space for your personal items. (Double vanity- plan specific).

Select from a range of designer handles to finish the look.

TOILET SUITE

The Posh Dominique Toilet Suite offers a soft closing lid and chrome dual flush button finish.

Included –



TAPWARE

- A Mizu Drift Basin Mixer
- Posh Solus 180/200mm Bath Outlet
- **c** Mizu Drift Wall Mixer with Diverter
- **D** Posh Solus Rail Shower
- **E** Mizu Drift 300mm Overhead Shower

BASIN

- **A** Kadu Lux 475 Square Semi-inset Vanity Basin
- **B** Roca Debba 250 semi-recessed china vanity basins
- **C** Roca Victoria 520 wall basin with chrome bottle trap





ACCESSORIES

- **A** Base 800mm Double Towel Rail
- **B** Base Hand Towel Ring
- **c** Base Toilet Roll Holder

BATH

- **A** Base 1650 White Bath
- **B** Posh Solus 1780mm Freestanding Bath (as per master plan)

Included ——

In your spacious living areas

RESORT STYLE UNDERCOVER ALFRESCO

Make the most of the beautiful Queensland weather with seamless indoor-outdoor flow between your living and your generous alfresco area.

ENTERTAINERS DOOR

Aluminium stacker sliding doors to alfresco add a luxury finish to your home and integrate the inside of your home to the resort style alfresco (as per master plan).

INTERNAL DOORS

Turn something practical into something stylish with flush panel internal doors with painted readicoat finish.

DOOR FURNITURE

Internal doors come standard with Lockwood Velocity lever furniture.

STAIRS

Make your stairs a showcase piece of your new home with closed housed cover grade treads and risers with painted timber posts (plan specific - based on double storey design).



Included ——

Polished finishes throughout

HIGH FEATURE CEILINGS A



Create a more airy, spacious feel to your home with a 2590mm ceiling height to the lower floor of double storeys. 2400mm ceiling heights as standard to upper floor of double storeys and to single storeys.

ARCHITRAVE & SKIRTING



Every home design consists of profiled 42mm architraves and 68mm skirtings with a polished paint finish throughout.


CORNICES C



90mm Cove cornices exude elegance and quality craftsmanship in your new home.



A professional 3-Coat Ultra Premium Paint System to internal walls, ceiling and joinery shows attention to detail in your new home. Taubmans Endure Low Sheen to internal walls provides a sophisticated touch whilst protecting everyday surfaces from general wear-and-tear.





Laundry

CABINETRY, SINK & TAPWARE

Washing will be made easy with your 45 litre stainless steel drop-in tub with sleek sink mixer and laminate floor cupboard and benchtop.



Linen

STORAGE

Every Indigo Homes plan consists of linen storage that offers plenty of space to keep your linen tidy and easily accessible.




Bedroom Robes

MIRRORED WARDROBES

Enjoy plenty of storage space in every bedroom with mirrored sliding doors housing a single white melamine shelf and white powder-coated full length hanging rail.

Included ——

Electrical items



POWERPOINTS

Conveniently located double power points to all rooms and single power points to appliance positions.

All power points fitted with Clipsal 'C2000' classic plates.

LIGHTING

Light up each room of your beautiful new home with sustainable fluorescent lamps and classic opal sphere light fittings.

TV & PHONE

Stream all your favourite fee-to-air shows with two digital TV points to your primary living areas.

One telephone point also included.

FANS

1200mm 3-blade white ceiling fan/lights are included to all beds, living and family areas as standard with a 1200mm 3-blade stainless steel ceiling fan/light to the Alfresco area.

Included ——

Street appeal and outdoor living

DESIGNER FACADE

Stand out from the street with a designer facade. Choose from an extensive range of brick colours at no extra charge.

ROOFING

Choose from a range of Colorbond® steel roof and sarking colours. Colorbond fascia, gutter and painted round PVC downpipes also included.

AUTOMATIC GARAGE DOOR

Convenient sectional overhead garage door comes with 2 handsets for easy access to your home. Choose from the entire range of Colorbond® colours to enhance your street appeal.

WIDE FRONT DOOR

Create a grand entrance to welcome people to your new home with a painted Corinthian Madison 2040mm high x 1020mm wide entry door.

CLADDING

Vertically grooved Scyon™ Axon™ Cladding with paint finish adds loads of character into your facade.

WINDOWS & SCREENS

Architecturally styled aluminum powdercoated windows (with aluminum barrier screens upstairs where required) for a polished look and easy maintenance.



Included –

Extra Items

ENERGY EFFICIENCY

Enjoy piece of mind that your home is not only stylish but also energy conscious as per the Sustainable Housing Legislation.

SMOKE DETECTORS

Safety always comes first with smoke detectors as per the master plan.

EXHAUST FANS

Clipsal Fan Light Heater (2 bulb light) to Bathroom and Ensuites.

HOT WATER SYSTEM

A Rheem 26 litre/minute gas hot water system will make sure you always have hot water for showers, washing-up or soaking in the bath.

INSULATION

Excellent quality insulation.

R2.5 Fibreglass Ceiling Batts to Living Areas and Alfresco.

R1.5 Wall Batts to External Lightweight Cladded Walls (Excluding External Walls with Brickwork Cladding.



Indigo Enhance Collection

Included

Contract items

CONTRACT PREPARATION

Engineers soil test
Engineers slab design
Contour survey
Preliminary building plans
HIA Plain Language Contact
All standard Council Fees and Insurances included

PROTECTION & MAINTENANCE

6.5-year structural guarantee

12 month maintenance period
Engineered slab up to 'M' soil classification
Engineered treated timber frame trusses
3 Coat Ultra Premium paint system
Temiglass termite barrier
Environmental Protection Control requirements

SUSTAINABILITY

R2.5 Fibreglass Ceiling Batts to Living Areas and Alfresco

R1.5 Wall Batts to External Lightweight Cladded Walls (Excluding External Walls with Brickwork Cladding

Clipsal Airflow 1200mm 3-blade white ceiling fan/lights to Beds, Living and, Family

Clipsal Airflow 1200mm 3-blade stainless steel ceiling fan/light to the Alfresco

All designs achieve a 6-star energy efficiency rating. As per the Sustainable Housing Legislation, 80% of lighting will be fluorescent 1200mm 3-blade white ceiling fan/lights are included to all beds, living and family areas as standard with a 1200mm 3-blade stainless steel ceiling fan/light to the Alfresco area.

Included ——

Indigo's comprehensive guarantees and support



EXPERIENCE









Suppliers -

Proudly supported by









Effective from 5 April 2018. Indigo Homes reserves the right to change, substitute the make, model and/or type of any product. Indigo Homes also reserves the right to change designs, plans, materials, suppliers, prices and other conditions without notice or obligation. Images and photographs are for illustrative purposes and to be used as a guide only and may not represent the home on display or standard specifications or inclusions. Images and photographs may show items not supplied by Indigo Homes such as furniture.. QBSA Licence Number 1034627

Relax with us

www.indigohomes.com.au